INCUMBENTS AND CHALLENGERS: WHAT'S THE CURRENT STATUS?



Introduction

HBO and Netflix have emerged as the leading providers of high-quality, original content. HBO's *Game of Thrones* has earned millions of viewers and a recordbreaking 12 Emmys, while Netflix's *House of Cards* and *Orange is the New Black* proved that TV shows don't have to air on linear networks to be successful. Others such as Amazon have also started developing their own content, forming a rich ecosystem of TV platforms and associated content.

But how are all these platforms doing compared to each other? In this analysis, we compare the demand for HBO, Netflix and Amazon's top 5 titles in three different markets: the US, the UK and Australia. What are the most popular titles on each platform? How do they compare to each other? Based on this, which platform is doing better in which market?

Who's leading, who's challenging and who's following?



Global Content Demand

With the rapid proliferation of content distribution platforms and the unprecedented levels of consumer fragmentation, existing TV measurement services are rapidly becoming obsolete.

Survey and panel-based measurement are no longer sufficient to provide the global view of consumer demand for content across platforms.

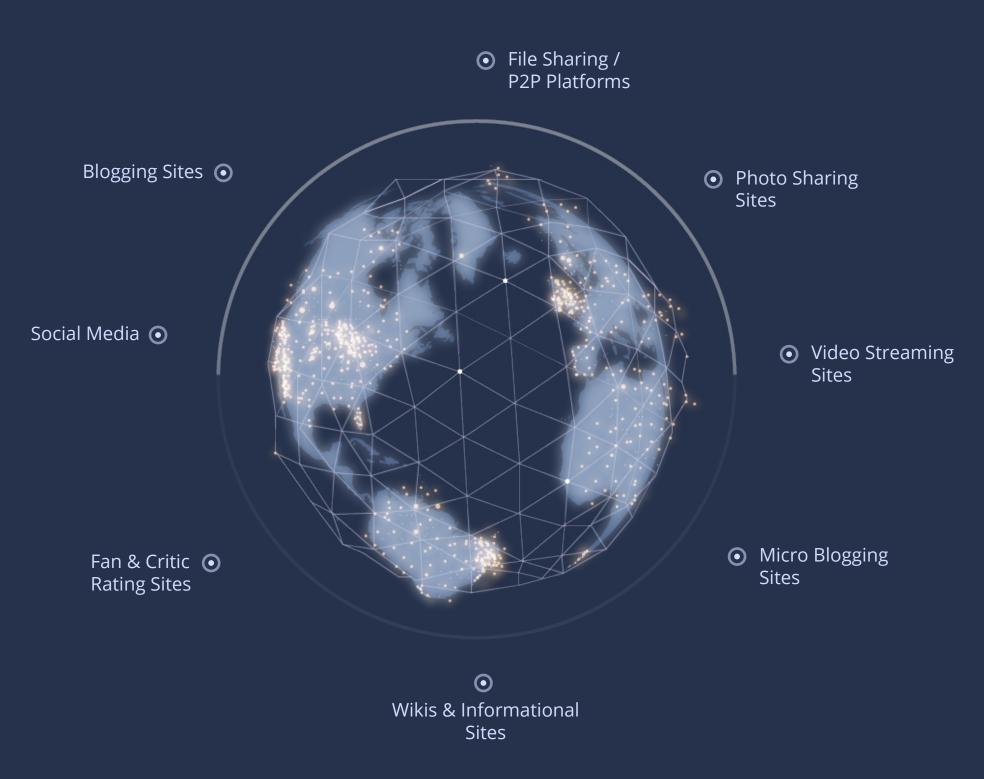
The solution to the industry's difficulty in navigating the cross-platform fragmentation is through measuring Global Content Demand.



Global Content Demand

Consumers express their demand for content through various 'demand expression platforms' including:

- · Video Streaming Platforms
- · Social Media Platforms
- Photo Sharing Platforms
- Blogging & Micro-Blogging Platforms
- Fan & Critic Rating Platforms
- · Wikis & Informational Sites
- · Peer-to-Peer Protocols
- · File-Sharing Platforms





PORTFOLIO ACCOUNT

View Stats

INTRODUCING

Demand RatingTM

The World's Only Cross-Platform Global Demand Rating System

Homeland

Global Uptak

US Demand

93.67

Parrot Rating ~

The Wa

PARROT ANALYTICS

Global Demand Rating System

Demand Rating™

A relative measure of demand across markets.

Demand Expressions™

An absolute measure of demand within a market.

Homeland Country	[June 15, 2015] Demand Rating™
USA	65.80
Australia	59.04
# Australia	
Germany	48.18
France	43.11
South Korea	28.90

A Germany	[June 15, 2015]
Show Titles	Demand Expressions™[Germany]
The Walking Dead	5,810,353
Doctor Who	600,810
Daredevil	493,451
Misfits	213,325
Star Trek: The Next G	Generation 156,493



Analysis of Platform Demand

We average the Demand Rating™ and Demand Expressions™ for each title during September in three markets and then compare the top 5 titles from each platform: HBO, Netflix and Amazon.



Overview

In this visualization, each point represents the September average Demand Rating™ for one of 15 shows:

5 from each platform.

Starting from the top, we find that an HBO title- Game of Thrones- has significantly more demand than the rest

Other than this outlier, Netflix and HBO titles seem to be similar levels of demand.

In all three markets, Amazon's titles have considerably less demand than HBO and Netflix titles





Game of Thrones and Orange is the New Black vying for first in Australia

Game of Thrones has by far the most demand in each market we analyzed.

In Australia, it has nearly the same amount of demand as *Orange is the New Black*.

These two shows have more than twice the demand of the next most-popular HBO show, *True Detective*. Rounding out HBO's top 5 is *Ballers*, *Silicon Valley* and *Last Week Tonight*.

One may expect other HBO hits such as *Girls* and *Veep* to be on this list, but these titles have not aired as recently and so are not currently as in-demand as the top 5 titles.

PI	atform	Title	Demand Expressions™
н	80	Game Of Thrones	
NET	FLIX	Orange Is The New Black	
H	80	True Detective	
H	80	Ballers	
NET	FLIX	House of Cards	463,106
NET	FLIX	Narcos	
H	80	Silicon Valley	
HE	30	Last Week Tonight With John	
NET	FLIX	Daredevil	275,306
NET	FLIX	BoJack Horseman	
am	nazon	Hand of God	
am	nazon	Bosch	
am	nazon	Transparent	
am	nazon	The Man In The High Castle	
am	nazon	Mozart in the Jungle	



HBO and Netflix demand closest in the UK

In the UK, *Game of Thrones* reigns unopposed, with nearly 3 times the demand of the number-two *Narcos*.

Despite this dominance, Netflix's titles put up strong competition: the UK has the least difference between the average demand for HBO and Netflix titles.

Note that one of Amazon's titles, *The Man in the High Castle*, is still in its pilot stage, yet still has nearly 3 times the demand of *Mozart in the Jungle*, a fully released show.

Platform	Title	Demand Expressions™
НВ⊚	Game Of Thrones	
NETFLIX	Narcos	
НВ⊚	True Detective	
NETFLIX	Orange Is The New Black	2,065,790
НВ⊚	Ballers	
NETFLIX	Daredevil	
NETFLIX	House of Cards	
НВ⊚	Silicon Valley	
amazon	Hand of God	
НВ⊚	The Leftovers	
NETFLIX	Sense8	
amazon	Bosch	
amazon	Transparent	
amazon	The Man in The High Castle	
amazon	Mozart In The Jungle	90,137
Country: LIK	Sentember 2015	10



Unusual Netflix demand patterns in the US

Netflix's flagship title *House of Cards* does not appear in the top 5 in the US as it was just squeezed out by *Marco Polo. House of Cards* got 55.59 Demand Rating™ compared to *Marco Polo's* 55.68.

In Amazon's camp, we find that *Transparent*, despite its cultural and Emmy buzz, has less demand than Amazon's latest series, *Hand of God*.

Platform	Title	Demand Expressions™
НВО	Game Of Thrones	
NETFLIX	Narcos	
NETFLIX	Orange Is The New Black	
НВО	True Detective	
НВО	Silicon Valley	
НВ⊚	Last Week Tonight With Jo	hn Oliver 5,668,791
НВ⊚	Ballers	4,806,092
NETFLIX	Sense8	
NETFLIX	Daredevil	
NETFLIX	Marco Polo	
amazon	Hand Of God	
amazon	Transparent	
amazon	The Man In The High Castl	e 1,017,991
amazon	Bosch	
amazon	Mozart In The Jungle	



Copyright 2015 © Parrot Analytics | All Rights Reserved

Country: USA September 2015

HBO and Netflix Tied ... without Game of Thrones

Since *Game of Thrones* is so dominant, it is no surprise to see that HBO has the highest average demand for its top 5 titles in all three markets, as shown in the top plot.

If we remove *Game of Thrones* from HBO's average, as in the bottom plot, we find that HBO and Netflix have nearly the same demand for their top content. In fact, Netflix very slightly overtakes HBO in the UK

As before, Amazon lags behind these two giants in terms of demand for their original content.





Key Results

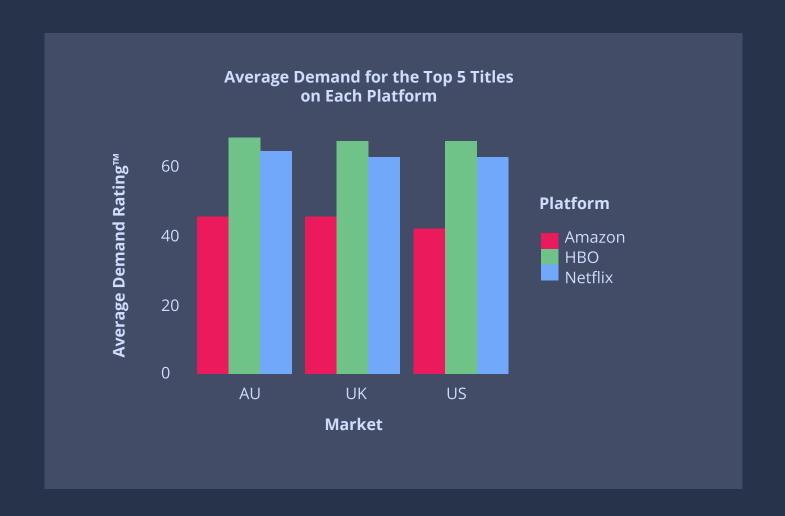
From this analysis on data from September 2015, we can evaluate how well each platform – Netflix, HBO and Amazon – are doing relative to each other.



Amazon is still a follower in the digital originals game

In terms of demand for their original content, Amazon lags significantly behind Netflix and HBO.

Even their most well-known title, *Transparent*, does not seem to have attracted as much demand as some of Amazon's other titles.



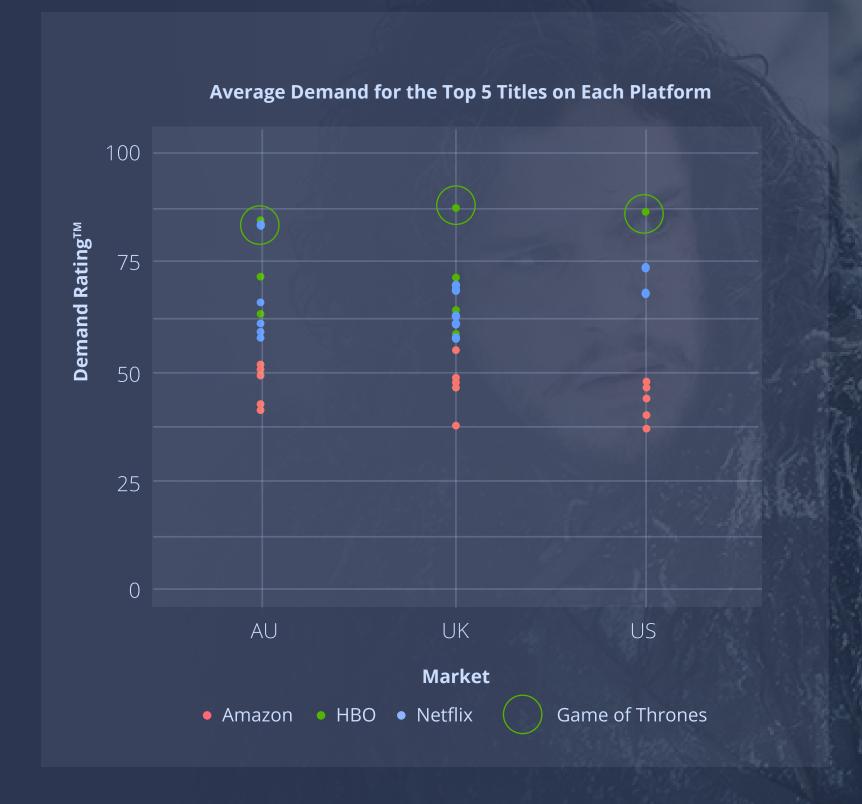


Game of Thrones propels HBO into the lead

Game of Thrones has proven to be HBO's most valuable show, with between 2 and 3 times the demand of the next most-popular titles.

This incredible amount of demand has established HBO as the leader in quality original content, at least for now.

Without *Game of Thrones*, Netflix has nearly the same demand for its content as HBO, making it a strong challenger to HBO's throne.





PARROT

Email contact@parrotanalytics.com

Visit Us Online parrotanalytics.com 💆 Check Us Out On Twitter @ParrotAnalytics